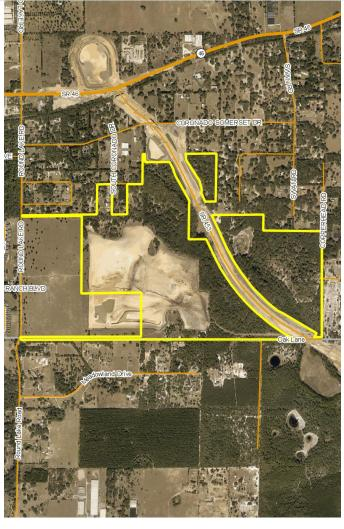
298± acres Lake County, FL



ADDITIONAL PARCEL

Additional 30 acres available to the west. Link to flyer: <u>https://www.</u> <u>maurycarter.com/wp-content/up-</u> <u>loads/2019/07/Lake-County-De-</u> <u>velopment-Land-30-Acres.pdf</u>

LOCATION/DESCRIPTION

Residential and commercial development land! Located just to the south of SR 46, in east Lake County. The Wekiva Parkway Expansion (2020), the final leg in Orlando's beltway connecting to Interstate 4, will create direct and immediate access to the site by widening SR 46 and creating an interchange north to the subject property. The site is located in the heart of the Mount Dora Employment Center, a hub of economic and employment growth consisting of approx. 900 acres along the Parkway expansion. The employment center is expected to create approx. 13,000 new jobs.

SIZE 298± acres

PRICE \$23,840,000 (\$80,000/acre)

FUTURE LAND USE

Multi-family, single family, office, industrial and medical

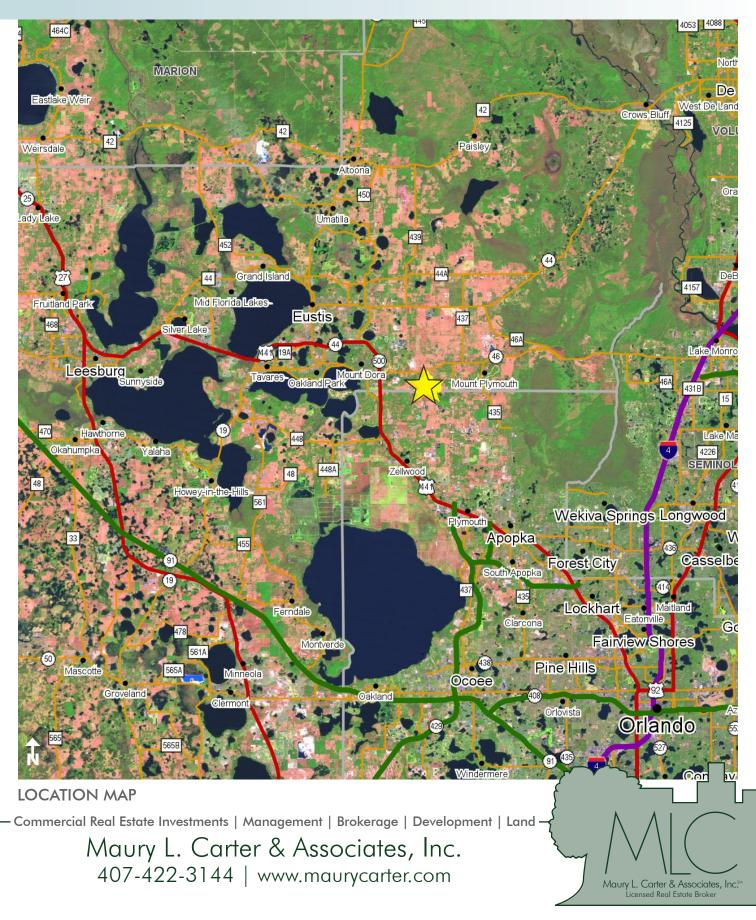
Offering subject to errors, omission, prior sale or withdrawal without notice.

Maury L. Carter & Associates, Inc. Licensed Real Estate Broker

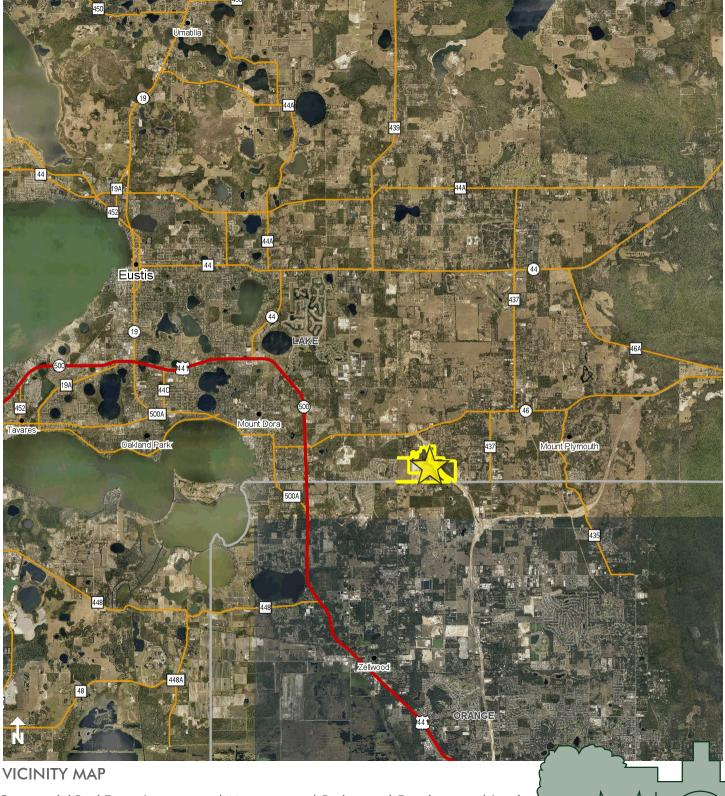
--- Commercial Real Estate Investments | Management | Brokerage | Development | Land --

Maury L. Carter & Associates, Inc. 407-422-3144 | www.maurycarter.com

298± acres Lake County, FL



298± acres Lake County, FL



--- Commercial Real Estate Investments | Management | Brokerage | Development | Land -

Maury L. Carter & Associates, Inc. 407-422-3144 | www.maurycarter.com

Maury L. Carter & Associates, Inc.⁵⁴ Licensed Real Estate Broker

298± acres Lake County, FL



MASTER CONCEPTUAL MAP

--- Commercial Real Estate Investments | Management | Brokerage | Development | Land -

Maury L. Carter & Associates, Inc. 407-422-3144 | www.maurycarter.com



298± acres Lake County, FL



PROPERTY MAP

--- Commercial Real Estate Investments | Management | Brokerage | Development | Land -

Maury L. Carter & Associates, Inc. 407-422-3144 | www.maurycarter.com

