FOR SALE

PRIME RESIDENTIAL/IN-FILL DEVELOPMENT SITE NEAR LUXURIOUS HEATHROW COMMUNITY

1711, 7400 WB Equestrian Dr & 1303 Volt Pl, Sanford, FL 32771



ABOUT THE PROPERTY

SIZE

 $50.12 \pm acres$

PRICE

Please call for pricing

ZONING

A-1 - Allows for a wide range of development types, including agricultural uses and detached single-family dwellings

FILL

Suburban Estates - Allows for the development of large lot single family estates on a minimum of one acre

UTILITIES

Water/electric to site. Sewer will require on-site septic systems

ROAD FRONTAGE

663' on Lake Markham Rd 750' on S Sylvan Lake Dr

PARCEL IDs

35-19-29-300-0120-0000, 35-19-29-300-0050-0000, 35-19-29-300-005B-0000, 35-19-29-300-0070-0000

DESCRIPTION

Everything you need is right here! Located at the southeast quadrant of Lake Markham Road and Sylvan Lake Drive adjacent the exclusive Heathrow community in Seminole County, FL. This parcel is about 2 miles west of the I-4/SR 417/SR 429 interchange connecting Sanford to Daytona to the northeast, Mount Dora/Lake County to the west and Orlando/Orange County markets to the south. The neighborhood includes an established rural residential area with large lots including private lakes, walking trails, parks, Rock Springs Run Wildlife Management Area and the Wekiva River. Only a 5-minute drive from everything you need: schools, shopping, restaurants, offices, hospitals and entertainment! **Call for a showing today!**

Property Highlights:

- » 46 acres of contiguous Pasture/Redevelopment Land
- » 150' x 250' Covered Arena
- » 12' x 12' Matted Stalls with Auto Water & Fly Systems
- » Center Aisle 50-Stall Horse Barn



MAURY L. CARTER & ASSOCIATES, INC.



1711, 7400 WB Equestrian Dr & 1303 Volt Pl, Sanford, FL 32771





















1711, 7400 WB Equestrian Dr & 1303 Volt Pl, Sanford, FL 32771
















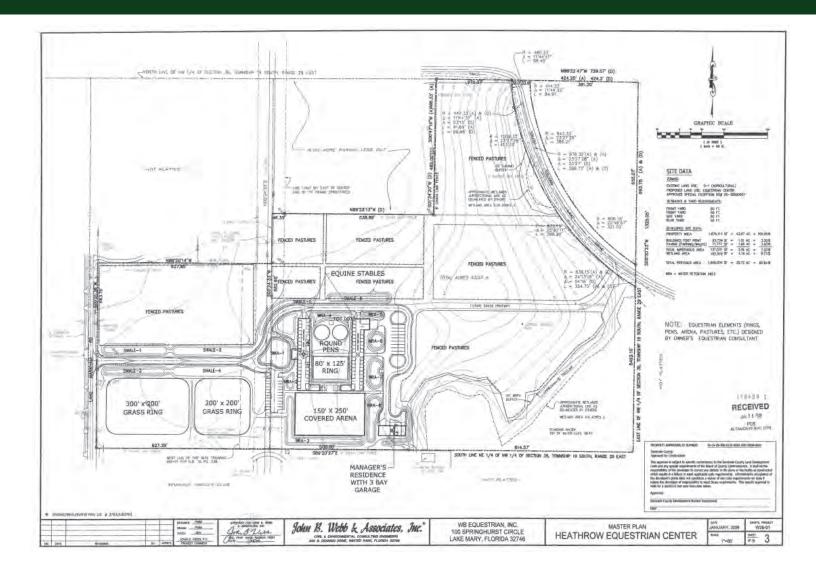








1711, 7400 WB Equestrian Dr & 1303 Volt Pl, Sanford, FL 32771

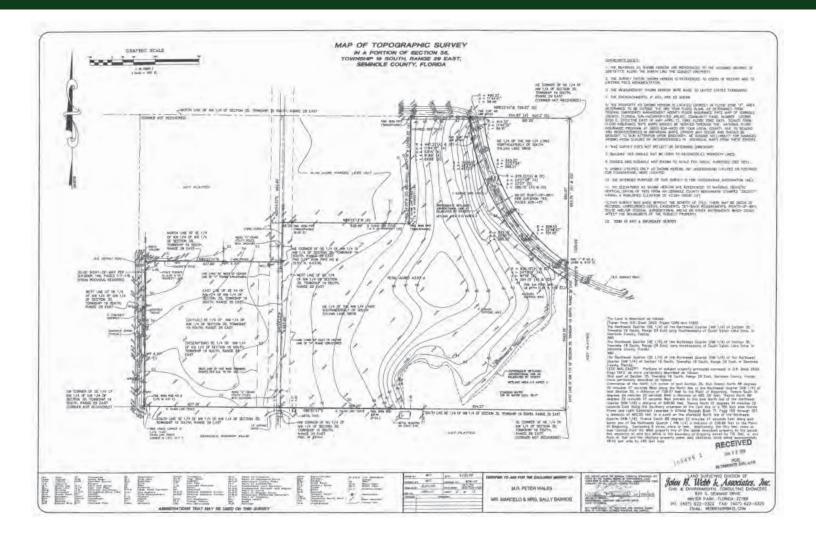


MASTER PLAN





1711, 7400 WB Equestrian Dr & 1303 Volt Pl, Sanford, FL 32771



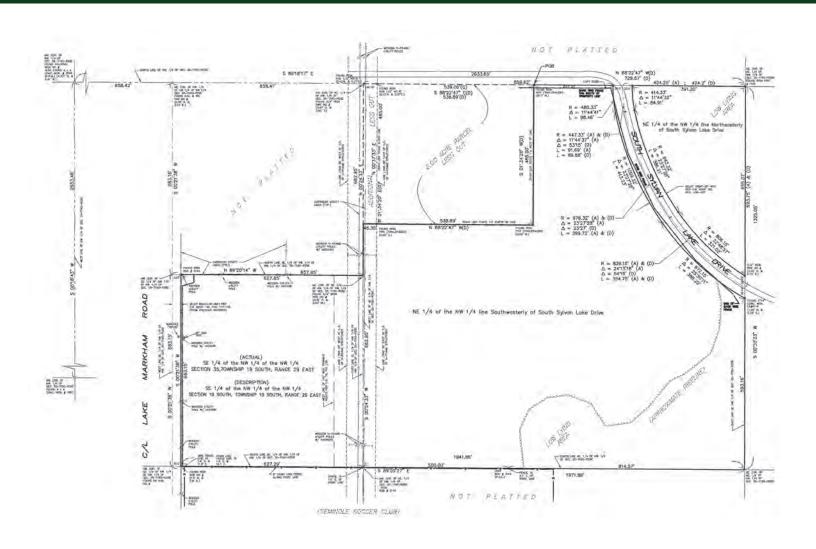
TOPO SURVEY







1711, 7400 WB Equestrian Dr & 1303 Volt Pl, Sanford, FL 32771

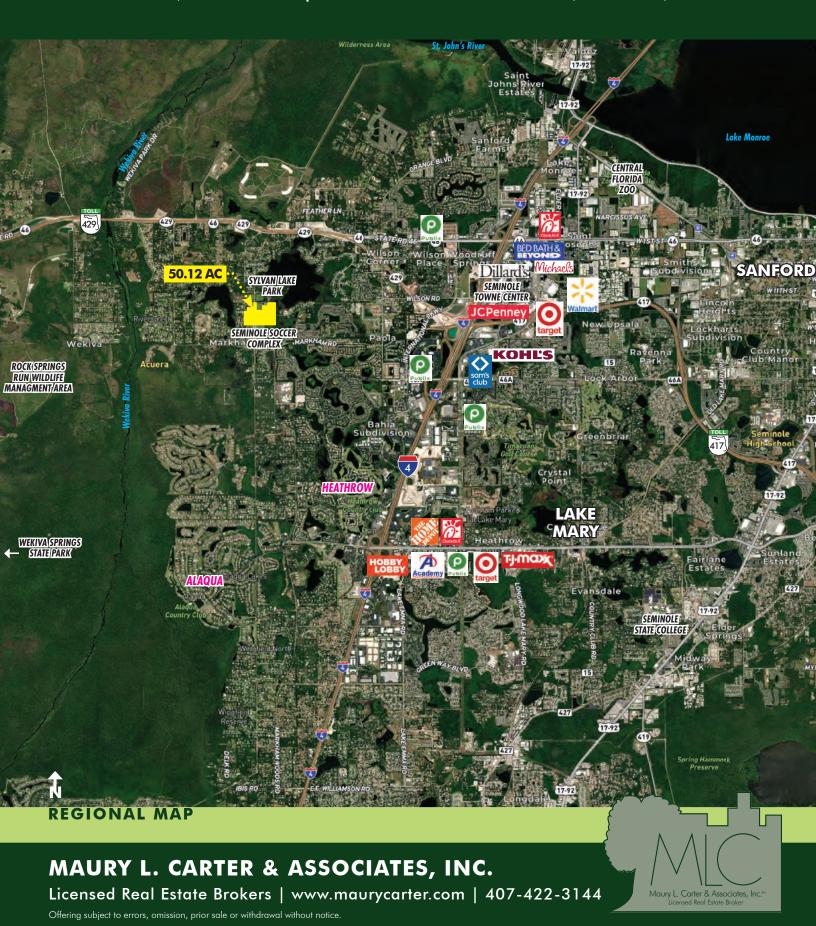


SURVEY



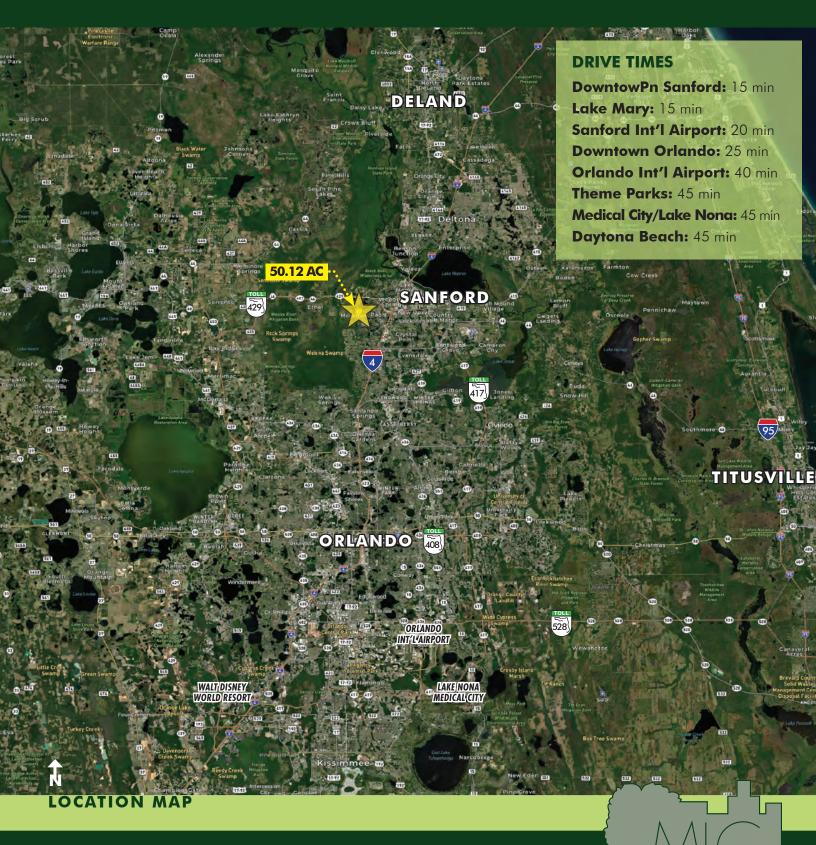


1711, 7400 WB Equestrian Dr & 1303 Volt Pl, Sanford, FL 32771





1711, 7400 WB Equestrian Dr & 1303 Volt Pl, Sanford, FL 32771



MAURY L. CARTER & ASSOCIATES, INC.